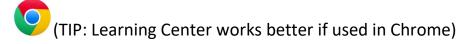


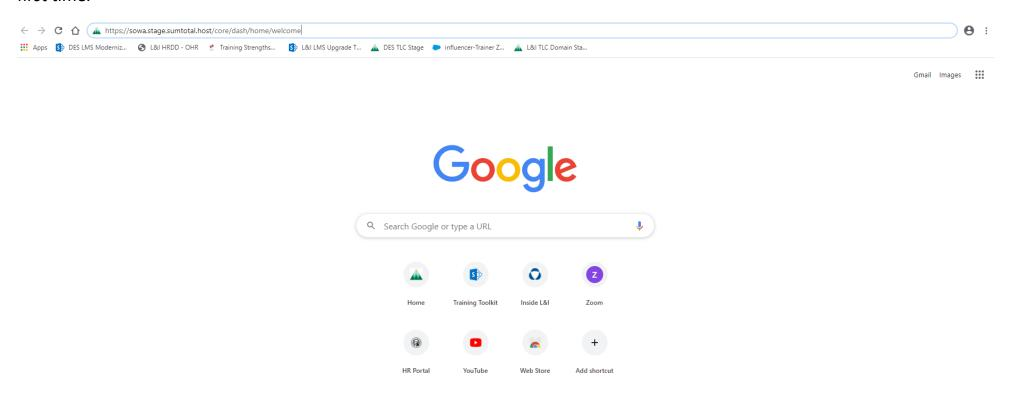
How to Access the Learning Center

Open up the Chrome browser.



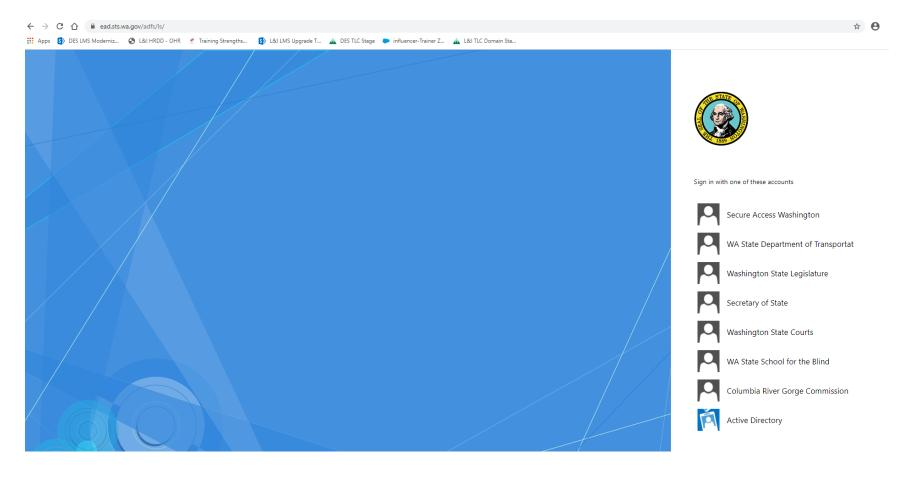
Paste the Learning Center link to the address bar. The link to the Learning Center stage environment is: https://sowa.stage.sumtotal.host/core/dash/home/welcome

Press ENTER on your keyboard. The link will direct you to a sign in page if you are logging on the stage environment for the first time.



LC Job Aid – How to Access Learning Center

Select "Active Directory" if you are directed to the page below.



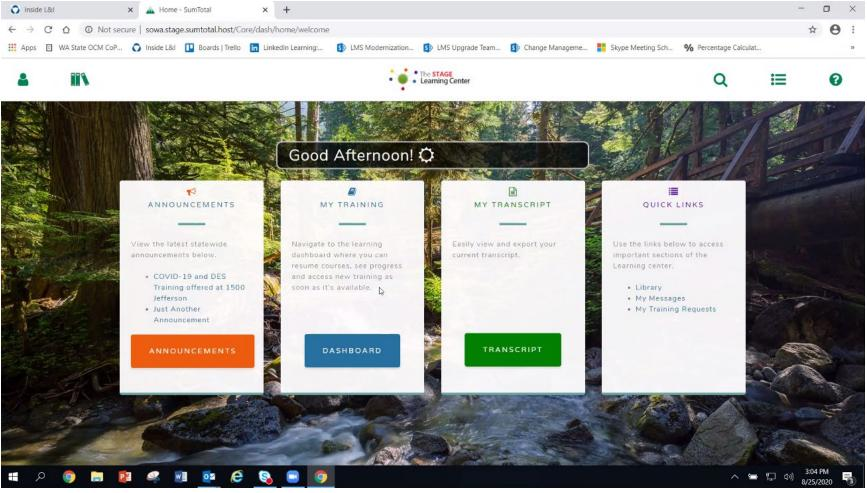
^{*}Note – The second time you go into the Learning Center, you will skip this screen and no longer have to select "Active Directory."

If you have a habit of clearing your cache, your browser will direct you to this web page every time and you will have to select "Active Directory."

How to Access the Learning Center Page 2

After selecting the "Active Directory" option, you will be directed to the Learning Center's landing page or home page.





Date Changed	Revisions	Changed By	Revision #
09/19/20	Created	Imelda	1

How to Access the Learning Center Page 3